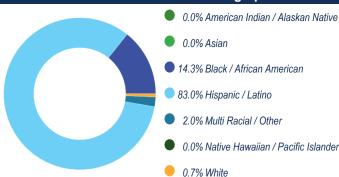


# ISAAC A. **SHEPPARD SCHOOL**

### 2021-22 SCHOOL PROGRESS REPORT ON **EDUCATION AND EQUITY**

School Code | 5410 Sector | District Network | Network 3 Principal Name | Ms Yonaira Rodriguez Address | 120 W Cambria St Phone | 215-400-7070 Website | sheppard.philasd.org/ Report Type | Elementary School Grades in Report | K-4 Admissions Category | Neighborhood Turnaround Model | N/A Receives HS Report I No Oct 1 Enrollment | 147

#### **Student Enrollment and Demographics**



163

Total Number of Students Served for 10+ Davs Over the Year

22.5%

% English Learners

25.9%

% Students with IEPs

93.2%

% Economically Disadvantaged

#### **Student Attendance**

16.0%

of Instructional Days

% Students Attending at Least 95%

36.8%

% Students Attending at Least 90% of Instructional Days

### Level 3

**Score Level** 

### **Performance**

At or Above Target in 4 out of 9 Eligible Metrics 44.4 %

### **Improvement**

Insufficient Data for Score

#### **Goal Performance (All Students)**

**GOAL 1 | PSSA ELA % of Students Proficient** or Advanced (Grades 3-8)

Score: 5.1 %

-37.4 pts from 2021-2022 target

**NOT MEETING** 

no data prior year

**GOAL 2 | PSSA ELA % of Students Proficient** or Advanced (Grade 3)

Score: 6.1 %

-33.2 pts from 2021-2022 target

**NOT MEETING** 

no data prior year

**GOAL 3 | PSSA Math % of Students Proficient** or Advanced (Grades 3-8)

Score: 3.3 %

-25.4 pts from 2021-2022 target

**NOT MEETING** 

no data prior year

Meeting Target Not Meeting Target American Indian / Alaskan Native

Insufficient Data for Score

**Performance** 

Insufficient Data for Score

**Improvement** 

Level

#### **Asian**

Insufficient Data for Score

Insufficient Data for Score

#### Black / African American

**Insufficient Data** for Score

**Insufficient Data** for Score

#### **Hispanic / Latino**

**Insufficient Data** for Score

**Insufficient Data** for Score

#### Multi Racial / Other

Insufficient Data for Score

**Insufficient Data** for Score

#### **Native Hawaiian / Pacific Islander**

**Insufficient Data** for Score

**Insufficient Data** for Score

#### White

**Insufficient Data** for Score

**Insufficient Data** for Score

### **English Learners**

**Insufficient Data** for Score

**Insufficient Data** for Score

#### Students with IEPs

**Insufficient Data** for Score

**Insufficient Data** for Score

### **Economically Disadvantaged**

**Insufficient Data** for Score

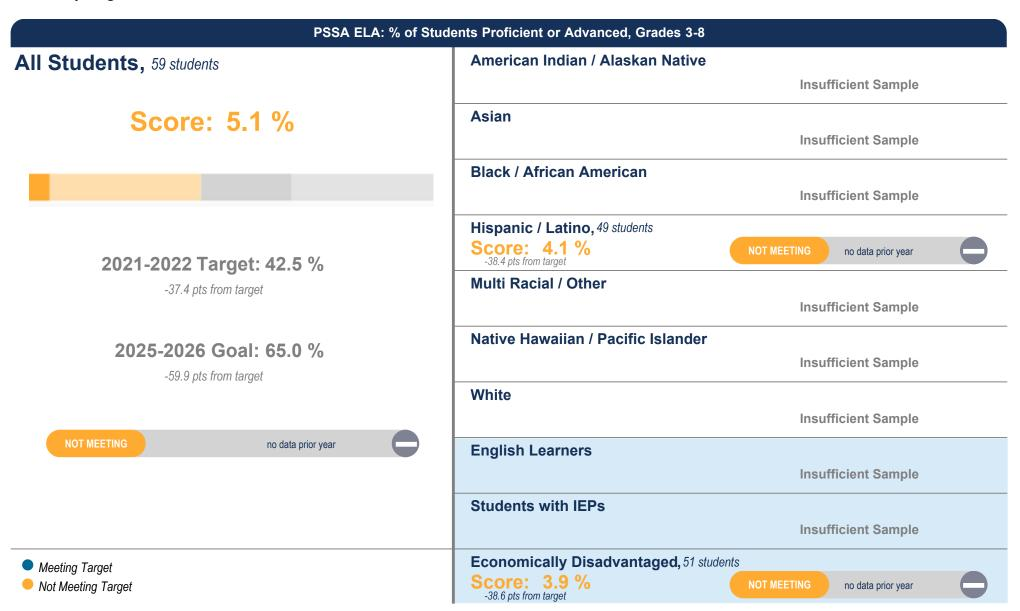
**Insufficient Data** for Score

### Reading/ELA: Every Student Reads On or Above Grade Level

**Goal 1 - Reading Grades 3-8** 

School Code | 5410 School Name | Isaac A. Sheppard School

**Goal 1:** The percentage of students in grades 3-8 who are proficient on the state ELA assessment will grow from 35.7% in August 2019 to 65.0% by August 2026

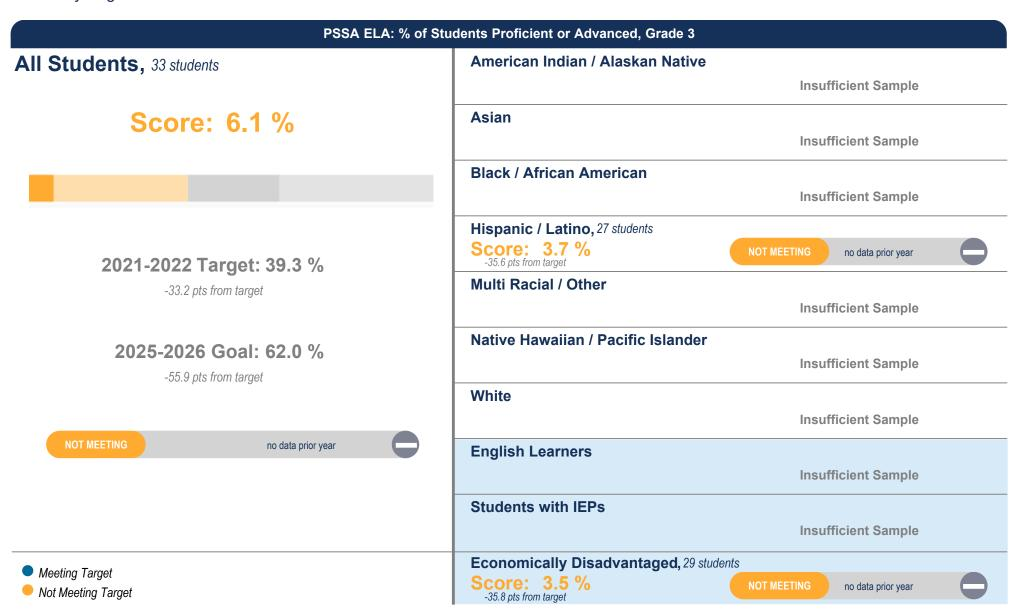


# Reading/ELA: Every Student Reads On or Above Grade Level

Goal 2 - Reading Grade 3

School Code | 5410 School Name | Isaac A. Sheppard School

**Goal 2:** The percentage of 3rd grade students who are proficient on the state ELA assessment will grow from 32.5% in August 2019 to 62.0% by August 2026

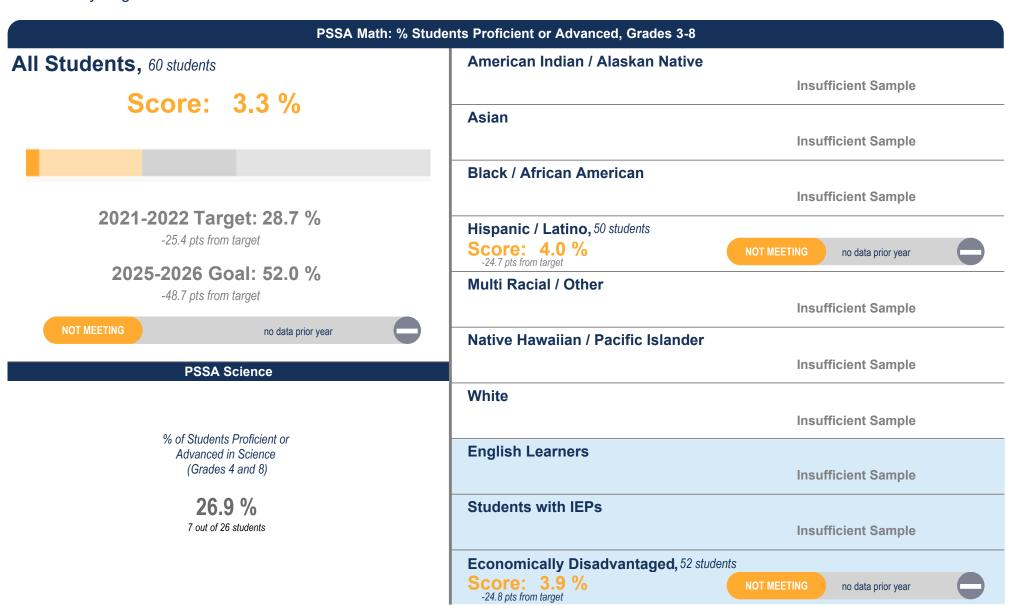


### Math & Science: Every Student Performs On or Above Grade Level

Goal 3 - Math Grades 3-8

School Code | 5410 School Name | Isaac A. Sheppard School

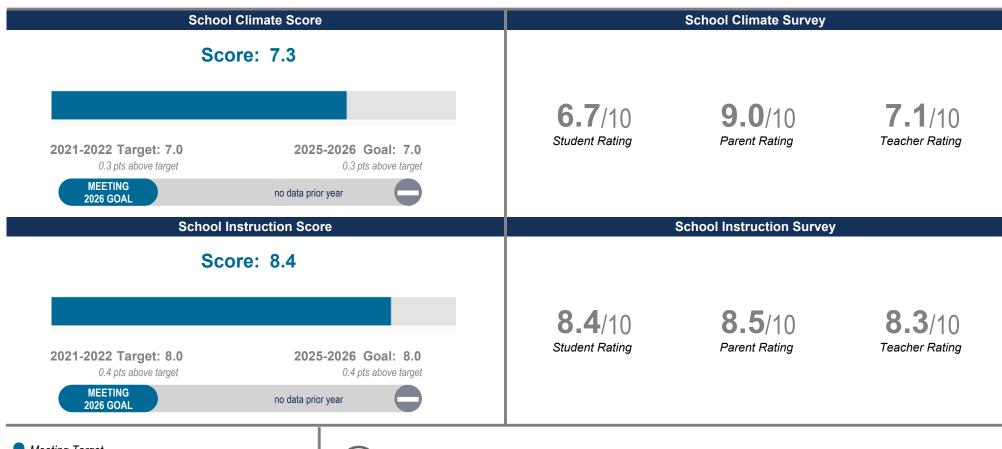
**Goal 3:** The percentage of students in grades 3-8 who are proficient on the state Math assessment will grow from 21.6% in August 2019 to 52.0% by August 2026



**Guardrail 1 - Welcoming and Supportive Schools** 

School Code | 5410 School Name | Isaac A. Sheppard School

**Guardrail 1:** Every school will be a safe, welcoming and healthy place where our students, staff and community want to be and learn each day. This means that our schools will be: 1) environmentally safe and clean; and 2) spaces with inclusive climates that provide students with access to robust social, emotional, and mental health supports.



Meeting Target

Not Meeting Target



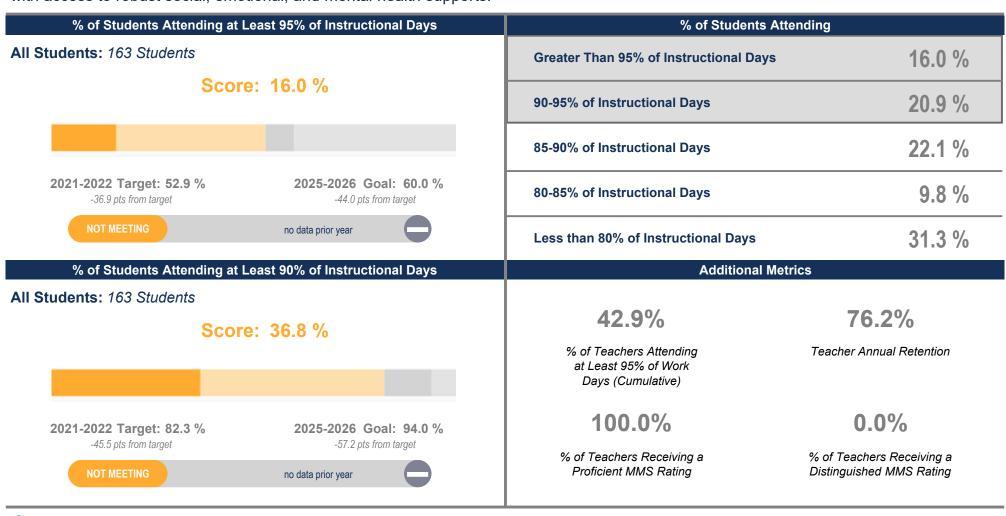
Yes

School Has at Least 2 Behavioral/Mental Health Support FTEs per 500 Students

**Guardrail 1 - Welcoming and Supportive Schools** 

School Code | 5410 School Name | Isaac A. Sheppard School

**Guardrail 1:** Every school will be a safe, welcoming and healthy place where our students, staff and community want to be and learn each day. This means that our schools will be: 1) environmentally safe and clean; and 2) spaces with inclusive climates that provide students with access to robust social, emotional, and mental health supports.





Guardrail 2 - Enriching and Well-rounded School Experiences

Guardrail 3 - Partnering with Parents / Family Members

School Code | 5410 School Name | Isaac A. Sheppard School

**Guardrail 2:** Every student will have a well-rounded education with co-curricular opportunities, including arts and athletics, integrated into the school experience.

**Guardrail 3:** Every parent and guardian will be welcomed and encouraged to be partners in their child's school community.

% of Students Participating in Visual / Performing Arts **School Relationship Score** Score: 8.3 % of Students Participating in Visual / Performing Arts 2021-2022 Target: 8.0 0.0 % 0.3 pts above target MEETING 0 out of 140 students no data prior year 2026 GOAL **Additional Metrics** Yes School Has a SAC/Parent Advisory Group Yes School Has a SAC/Parent Advisory Group That Meets Regularly Meeting Target Number of SAC/Parent Advisory Group Not Meeting Target Meetings

**Guardrail 4 - Addressing Racist Practices** 

School Code | 5410 School Name | Isaac A. Sheppard School

Guardrail 4: Our students' potential will not be limited by practices that perpetuate systemic racism and hinder student achievement.

	Suspension Disproportionality			% of Students Receiving Zero Out-of-School Suspensions		
	% of Enrollment (Total Enrollment) (147)		% of Suspensions Given to Each Subgroup	All Students: 163 Students		
All Students						
American Indian / Alaskan Native	0.0 %	(0)	0.0 %	98.8 %		
Asian	0.0 %	(0)	0.0 %			
Black / African American	14.3 %	(21)	100.0 %	<b>2021-2022 Target:</b> 3.8 pts above tag		5-2026 Goal: 95.0 % 3.8 pts above target
Hispanic / Latino	83.0 %	(122)	0.0 %	MEETING	no da	ta prior year
Multi Racial / Other	2.0 %	(3)	0.0 %	2026 GOAL	,	
Native Hawaiian / Pacific Islander	0.0 %	(0)	0.0 %	% of Students Qua	alified to Attend Criteri	a-Based High Schoo
White	0.7 %	(1)	0.0 %	- All Students	Black / African American	Hispanic / Latino
English Learners	22.5 %	(33)	0.0 %	Ineligible by Report Type	Ineligible by Report Type	Ineligible by Report Type
Students with IEPs	25.9 %	(38)	50.0 %			
Economically Disadvantaged	93.2 %	(137)	100.0 %	<ul><li>Meeting Target</li><li>Not Meeting Target</li></ul>		